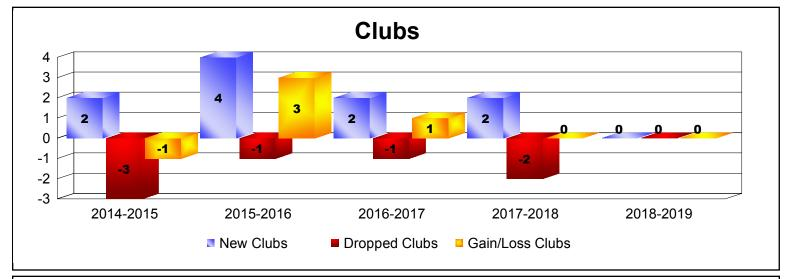
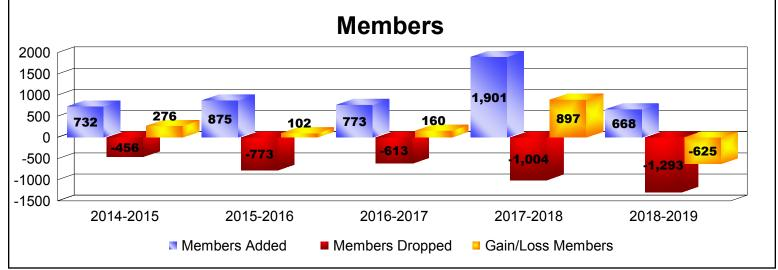
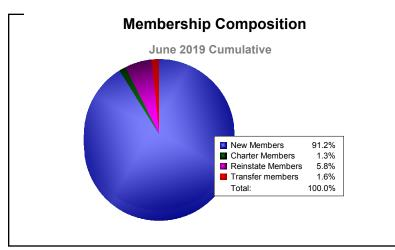
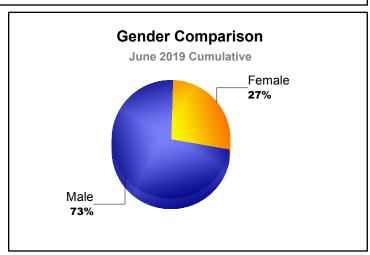
District 300C3 As of June 2019 Cumulative

Year	New Clubs	Dropped Clubs	Gain/ Loss Clubs	New Members	Charter Members	Reinstate Members	Transfer Members	Total Member Added	Total Members Dropped	Gain/ Loss Members
2014-2015	2	-3	-1	625	74	24	9	732	-456	276
2015-2016	4	-1	3	660	145	45	25	875	-773	102
2016-2017	2	-1	1	632	95	30	16	773	-613	160
2017-2018	2	-2	0	1741	106	35	19	1901	-1004	897
2018-2019	0	0	0	609	9	39	11	668	-1293	-625
Average	2	-1	1	853	86	35	16	990	-828	162









MBR0065 Page 1 of 1 10/3/2019 3:08:40PM